Groundwater and Drinking Water Education Program

Sauk County

Bear Creek - Franklin - Spring Green - Washington

Kevin Masarik
Center for Watershed Science and Education




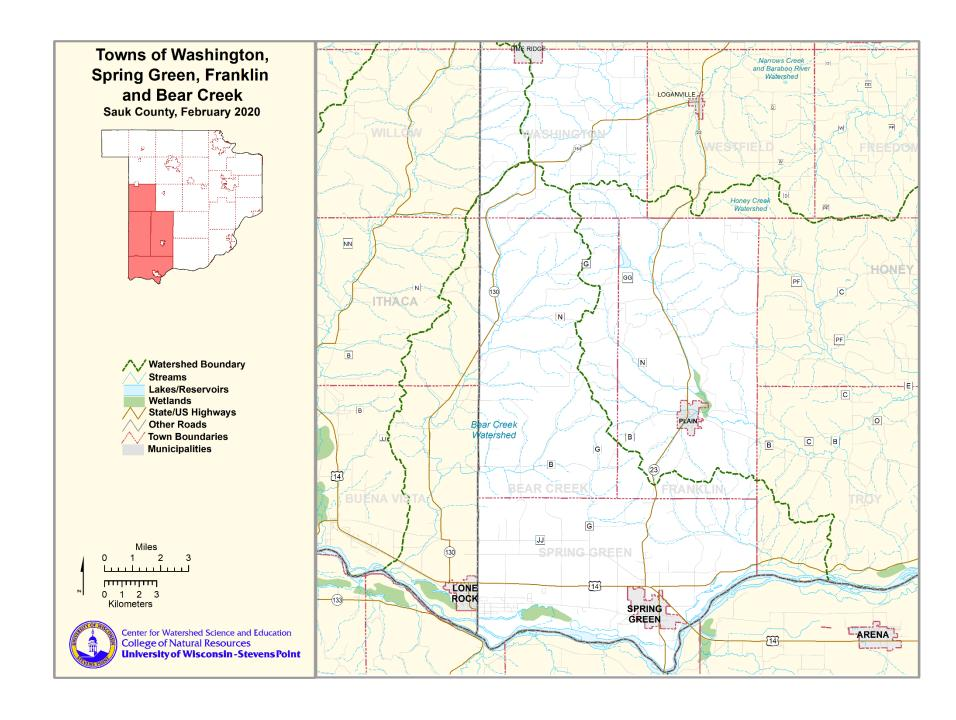




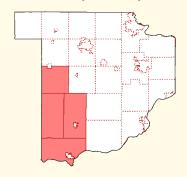
Today's presentation

- Groundwater Basics: Where does my water come from
- Well Construction
- What do my individual test results mean?
- General groundwater quality in Sauk County
- Improving your water quality






Towns of Washington, Spring Green, Franklin and Bear Creek Sauk County, February 2020

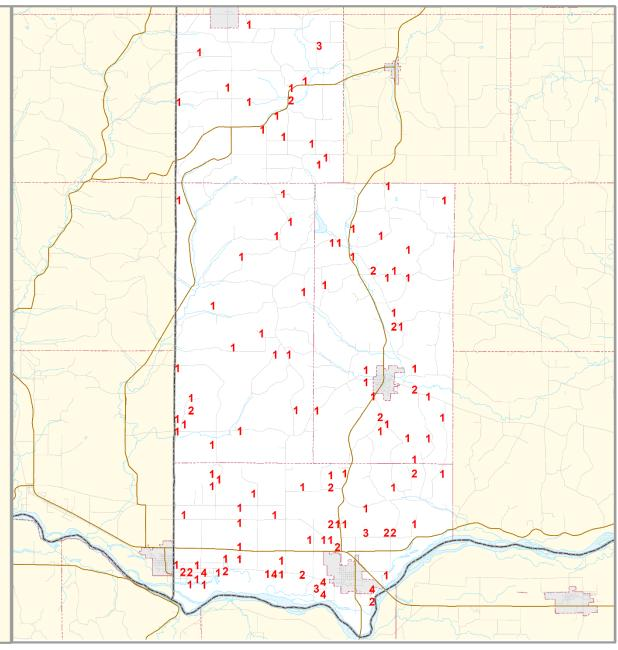


SAMPLE DISTRIBUTION

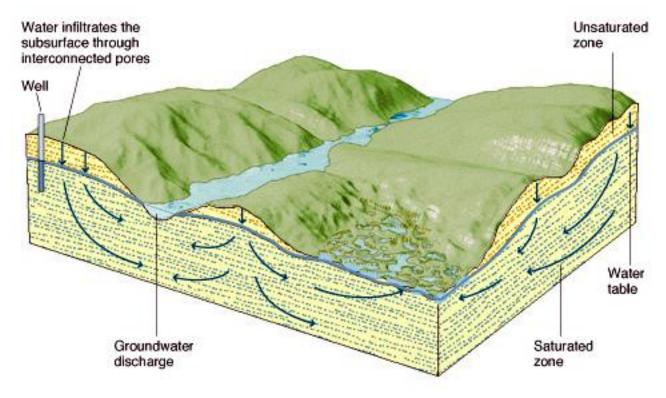
NUMBER OF SAMPLES per 1/4 1/4 SECTION




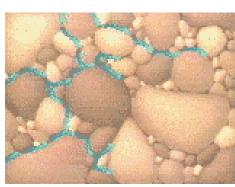




Groundwater Movement







Groundwater Basics: Where does my water come from? How does your water quality compare? Look for data in your area

Learn about well construction

bedrock

Interpret my water test results

How to improve my water quality

Who to contact if I need additional assistance



What is Groundwater?

Watersheds of Wisconsin

Aquifers: Our groundwater storage units

Factors that affect groundwater quality

Better Homes and Groundwater

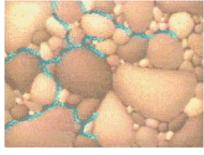
Aquifers: Our groundwater storage units

Aquifers are geologic formations that store and transmit groundwater.

The aquifer properties determine how quickly groundwater flows, how much water an aquifer can hold and how easily groundwater can become contaminated. Some aquifers may also contain naturally occurring elements that make water unsafe.



Water and contaminants can move quickly through cracks and fractures.



Water moving through tiny spaces in between sand particles or sandstone moves slower and allows for filtration of some contaminants.

Eastern

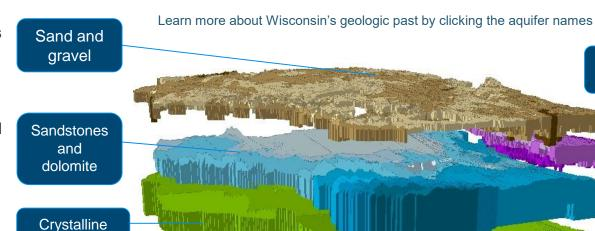
Dolomite

↑ Youngest

Oldest

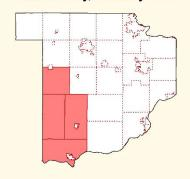
Diagram courtesy of WGNHS


Wisconsin's geology is like a layered cake. Underneath all of Wisconsin lies the Crystalline bedrock which does not hold much water. Think of this layer like the foundation of your house. All groundwater sits on top of this foundation. Groundwater is stored in the various sandstone, dolomite and sand/gravel aquifers above the crystalline bedrock layer. The layers are arranged in the order which they formed, oldest on the bottom and youngest on top.




Towns of Washington, Spring Green, Franklin and Bear Creek

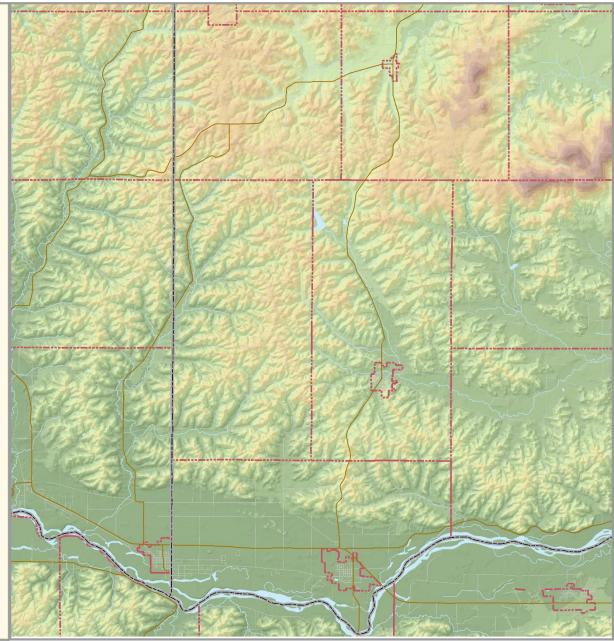
Sauk County, February 2020



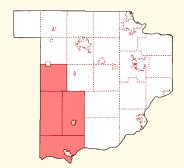








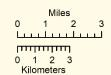
Towns of Washington, Spring Green, Franklin and Bear Creek Sauk County, February 2020



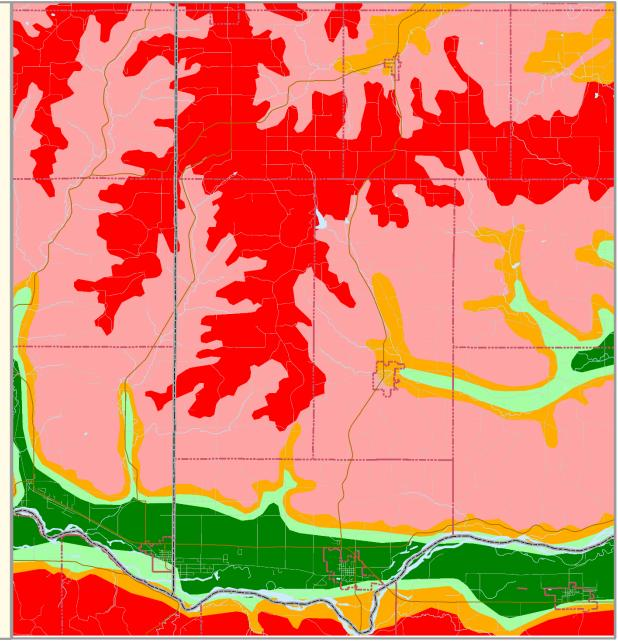
Depth to Bedrock:

within 5 ft - more than 70% of area
within 5 ft - 35 to 70% of area
5 to 50 ft
50 to 100 ft

greater than 100 ft

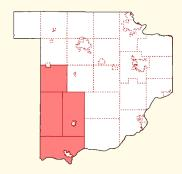






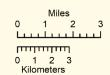
Towns of Washington, Spring Green, Franklin and Bear Creek

Sauk County, February 2020

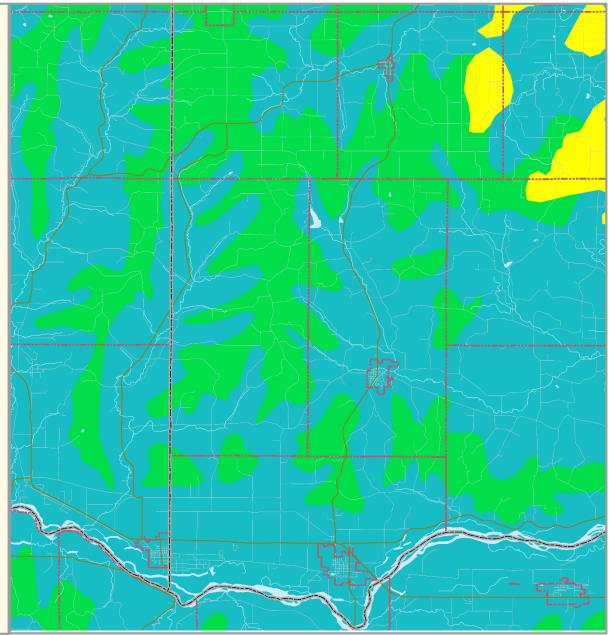


Bedrock Units:



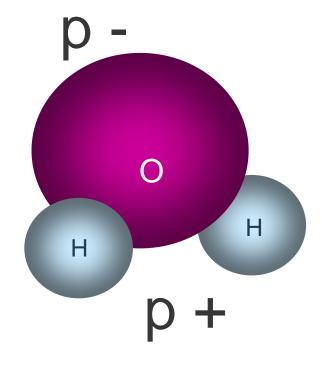






water basics

- > "Universal Solvent"
- ➤ Naturally has "stuff" dissolved in it.
 - Impurities depend on rocks, minerals, land-use, plumbing, packaging, and other materials that water comes in contact with.
- Can also treat water to take "stuff" out



Interpreting Drinking Water Test Results

Tests important to health:

- Bacteria
- Sodium
- Nitrate
- Copper
- Lead
- Triazine
- Zinc
- Sulfate
- Arsenic

Tests for aesthetic (taste,color,odor) problems:

- Hardness
- Iron
- Manganese
- Chloride

Other important indicator tests:

- Saturation Index
- Alkalinity
- Conductivity
- Potassium

Red = human-influenced Blue = naturally found

Health Concern Categories

Acute Effects

 Usually seen within a short time after exposure to a particular contaminant or substance.

(ex. Bacteria or viral contamination which may cause intestinal disease)

Chronic Effects

- Result from exposure to a substance over a long period of time.
- Increase risk of developing health complications later in life.

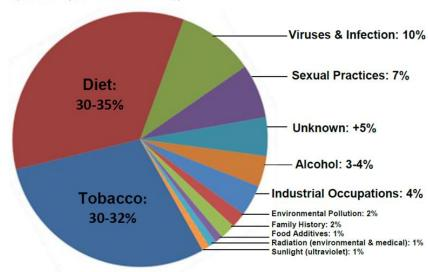
(ex. Arsenic or pesticides can increase the risk of developing certain cancers)



Chronic related health concerns are generally about risk management

National Cancer Risk Factors with Percentages

Adapted from Everyone's Guide to Cancer Therapy



Being struck by lightning	0.16 in 1,000 chance.
0.010 mg/L of arsenic in drinking water.	3 out of 1,000 people likely to develop cancer.
2 pCi of indoor radon level.	4 out of 1,000 people likely to develop lung cancer.1
2 pCi of indoor radon combined with smoking.	32 out of 1,000 people could develop lung cancer.1

Drinking water quality is only one part of an individual's total risk.


Private vs. Public Water Supplies

Public Water Supplies

 Regularly tested and regulated by drinking water standards.

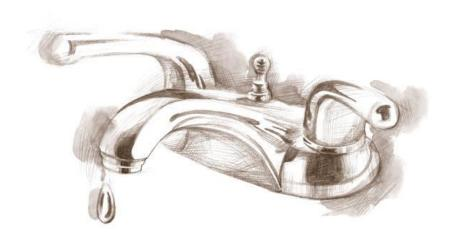
Private Wells

- Not required to be regularly tested.
- Not required to take corrective action
- Owners must take special precautions to ensure safe drinking water.



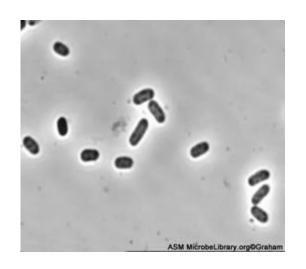
Why do people test their water?

- Installed a new well
- Change in taste or odor
- Buying or selling their home
- Plumbing issues
- Want to know if it's safe to drink.



Coliform bacteria

- Generally do not cause illness, but indicate a pathway for potentially harmful microorganisms to enter your water supply.
 - Harmful bacteria and viruses can cause gastrointestinal disease, cholera, hepatitis
- Well Code: "Properly constructed well should be able to provide bacteria free water continuously without the need for treatment"
- Recommend using an alternative source of water until a test indicates your well is absent of coliform bacteria
- Sources:
 - Live in soils and on vegetation
 - Human and animal waste
 - Sampling error



Greater than or equal to 1

Present = Unsafe

Zero bacteria Absent = Safe

If coliform bacteria was detected, we also checked for e.coli bacteria test

- Confirmation that bacteria originated from a human or animal fecal source.
- E. coli are often present with harmful bacteria, viruses and parasites that can cause serious gastrointestinal illnesses.
- Any detectable level of E.coli means your water is unsafe to drink.

Contaminants	Sources	Symptoms
BACTERIA		
Escherichia coliform (E. coli) Salmonella Campylobacter E. coli 0157 (Requires a special water test for detection. Causes similar, but more serious illness than other E.coli strains. Requires medical treatment.)	Infected human and animal feces Manure Septic systems Sewage	 Gastrointestinal illness Low-grade fever Begins 12 hrs - 7 days after exposure
Leptosporidia MICROSCOPIC PARASITES	Urine of livestock, dogs and wildlife Manure	High fever, severe headache and red eyes Gastrointestinal illness Begins 2-28 days after exposure
Cryptosporidia Giardia VIRUSES	Infected human and animal feces Manure Septic systems Sewage	Gastrointestinal illness Begins 2-14 days after exposure
Norovirus	Infected human feces and vomit Septic systems Sewage	Gastrointestinal illness Low-grade fever & headache Begins 12-48 hrs after exposure
Nitrate	 Fertilizers Manure Bio-solids Septic systems 	Methemoglobinemia or "Blue Baby Syndrome" – No documented cases in Door County, but elevated nitrate levels in well water may indicate risk of contamination by additional pathogens.
Atrazine (trade-name herbicide for control of broadleaf and grassy weeds)	Estimated to be most heavily used herbicide in the U.S. in 1987/89, with its most extensive use for corn and soybeans in the Midwest, including Wl. In 1993, it became a restricted-use herbicide nationally. U.S. EPA set a max. contaminant level (MCL) at 3 parts per billion for safe drinking water.	Short-term exposure above the MCL may cause: congestion of heart, lungs and kidneys; low blood pressure; muscle spasms; weight loss; damage to adrenal glands. Long-term exposure above MCL may cause: weight loss, cardiovascular damage, retinal and some muscle degeneration; cancer.

Centers for Disease Control and

Well Construction

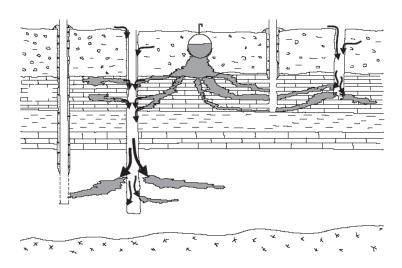


Other things to look for....



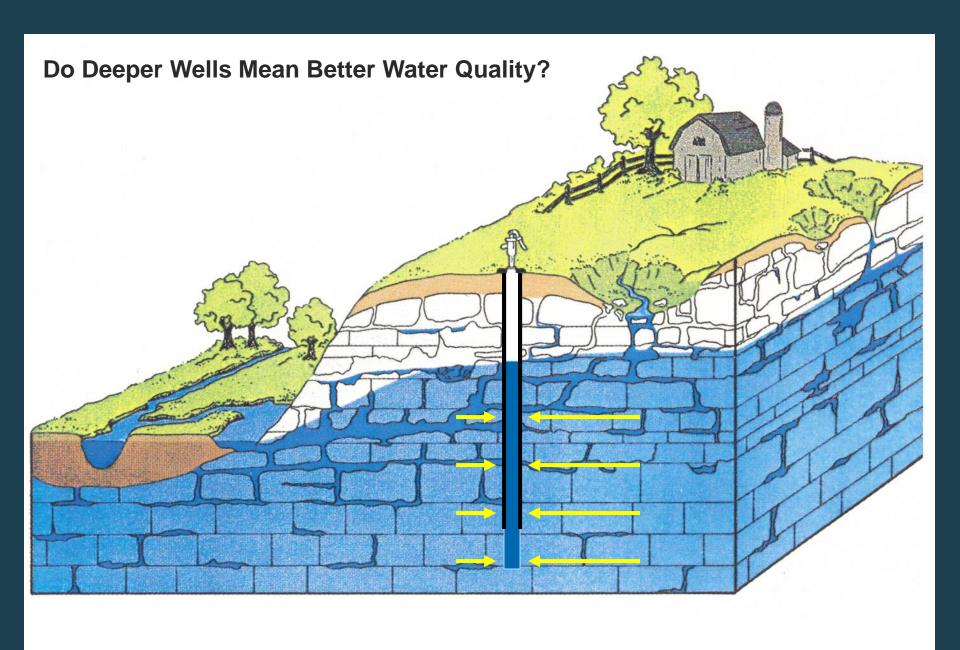








Source: Adapted from DiNovo and Jaffe, 1984



What should I do if coliform bacteria was present?

- 1. Use alternative source of water for drinking
- 2. Retest
- 3. Try to identify any sanitary defects
 - Loose or non-existent well cap
 - Well construction faults
 - A nearby unused well or pit
 - Inadequate filtration by soil
- 4. Disinfect the well
- 5. Retest to ensure well is bacteria free.
- For reoccurring bacteria problems the best solution may be a new well or if new well is unlikely to remedy the problem because of geology, may seek approval for treatment.

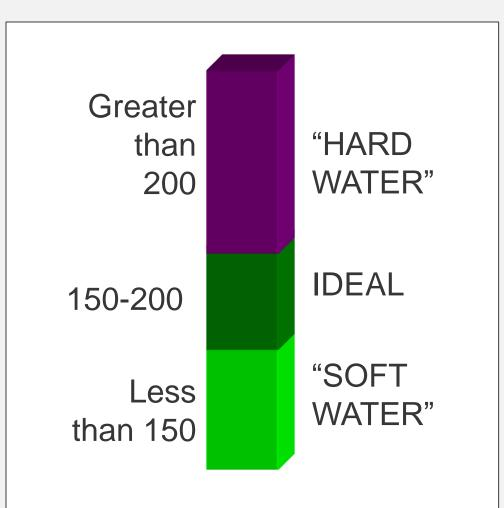


Tests for Aesthetic Problems

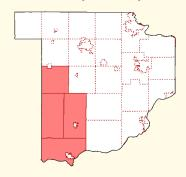
Hardness

- Natural (rocks and soils)
- Primarily calcium and magnesium

 Problems: scaling, scum, use more detergent, decrease water heater efficiency



Towns of Washington, Spring Green, Franklin and Bear Creek Sauk County, February 2020



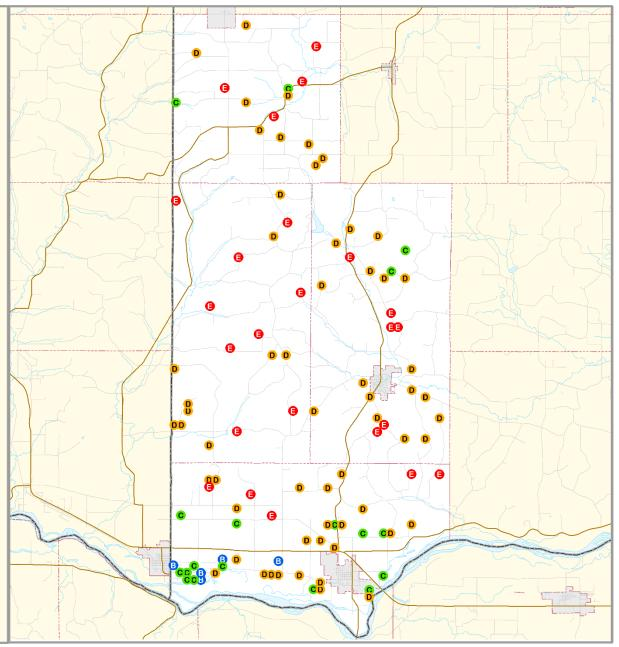
TOTAL HARDNESS (ppm CaCO3)

A 50	14	9%
B 51 - 100	10	7%
C 101 - 200	27	18%
D 201 - 300	70	46%
301 - 400	30	20%
3 401	1	<1%

Mapped value is the average for the 1/4 1/4 section Treated samples not mapped



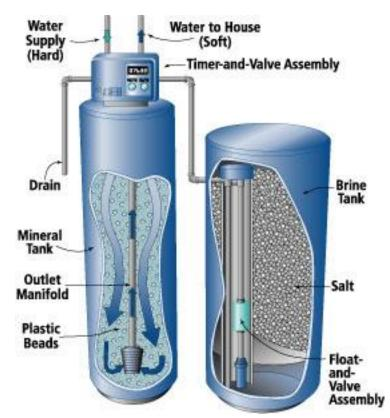




Water Softening

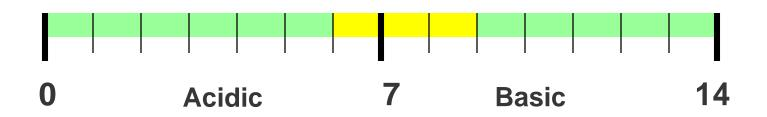
Water softeners remove calcium and magnesium which cause scaling and exchange it for sodium (or potassium).

- Negative: Increases sodium content of water.
- Suggestions:
 - Bypass your drinking water faucet.
 - Do not soften water for outdoor faucets.
 - If you are concerned about sodium levels – use potassium chloride softener salt.

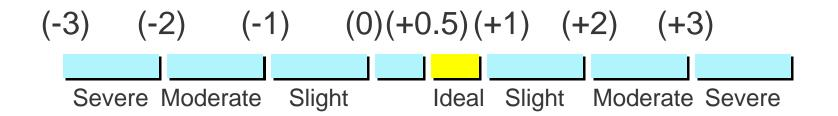


Tests for Overall Water Quality

- Alkalinity ability to neutralize acid
- Conductivity
 - Measure of total ions
 - can be used to indicate presence of contaminants (~ twice the hardness)
- pH Indicates water's acidity and helps determine if water will corrode plumbing



Tests for Overall Water Quality Saturation Index



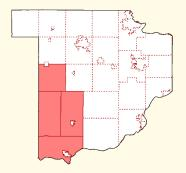
Corrosion occurs



Scaling occurs



Towns of Washington, Spring Green, Franklin and Bear Creek Sauk County, February 2020



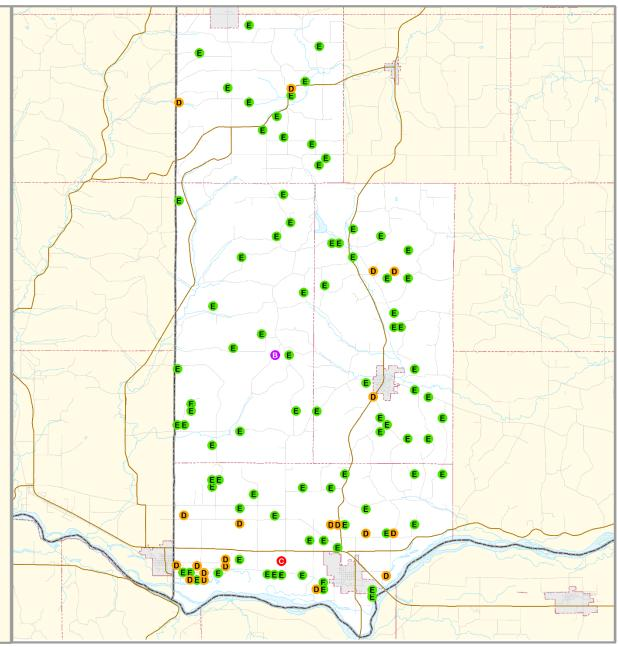
SI (Saturation Index)

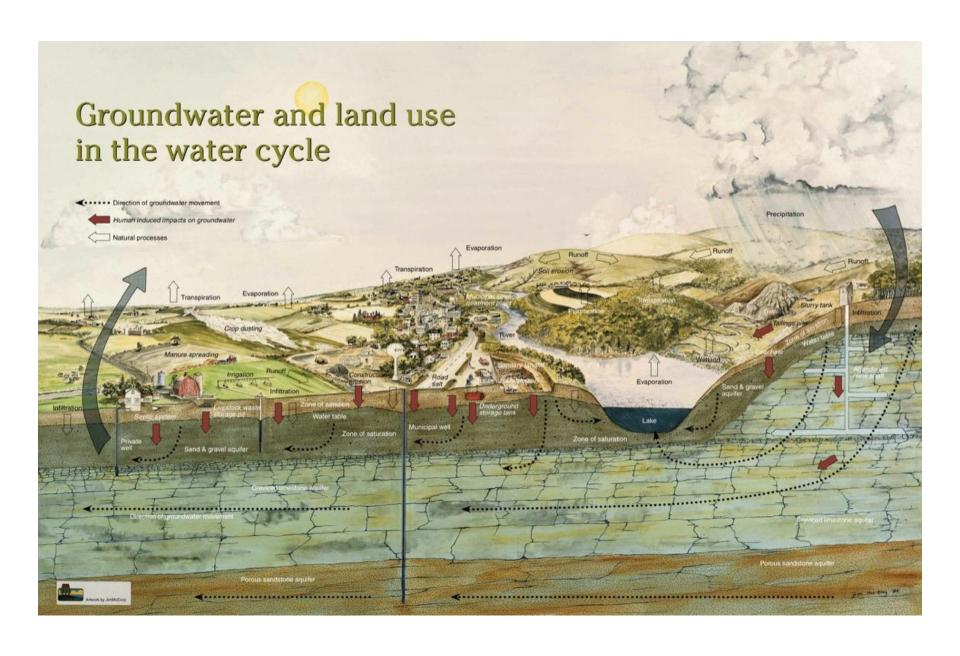
A 3.0	3	2%
B -2.92.0	3	2 %
6 -1.91.0	7	5 %
D -0.9 - 0.0	34	22 %
E 0.1 - 1.0	105	69 %
6 1.1	0	0 %

Mapped value is the average for the 1/4 1/4 section Treated samples not mapped









Nitrate-Nitrogen


Health Effects:

- Methemoglobinemia (blue baby disease)
- Possible links to birth defects and miscarriages (humans and livestock)
- Indicator of other contaminants

Sources:

- Agricultural fertilizer
- Lawn fertilizer
- Septic systems
- Animal wastes



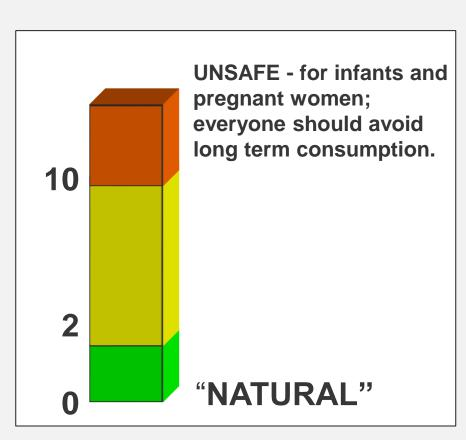


Test Important to Health

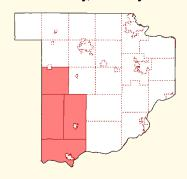
Nitrate Nitrogen

- ➤ Greater than 10 mg/L

 Exceeds State and Federal Limits
 for Drinking Water
- Between 2 and 10 mg/L
 Some Human Impact
- Less than 2.0 mg/L "Transitional"
- Less than 0.2 mg/L "Natural"



Towns of Washington, Spring Green, Franklin and Bear Creek Sauk County, February 2020



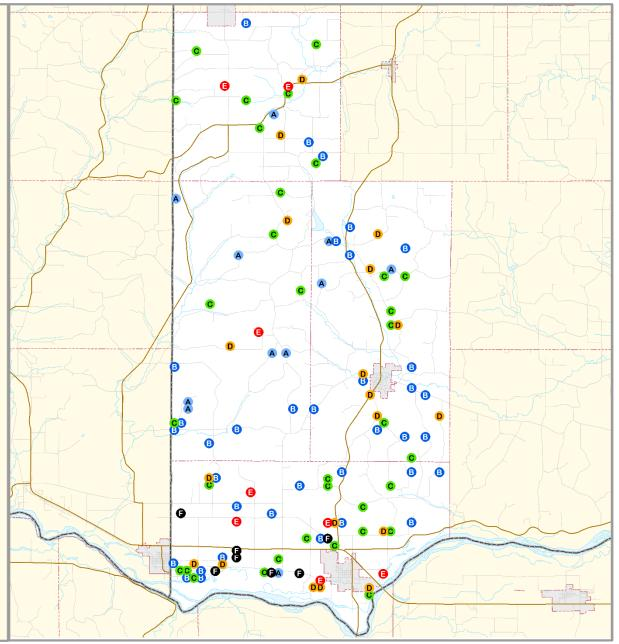
NITRATE-NITRITE (ppm N)

A None Detected	13	9 %
B 2.0	51	34 %
C 2.1 - 5.0	40	26 %
D 5.1 - 10.0	23	15%
(3) 10.1 - 20.0	16	11 %
3 20.1	9	6 %

Mapped value is the average for the 1/4 1/4 section Treated samples not mapped

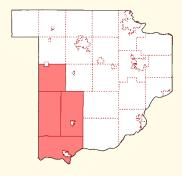







Towns of Washington, Spring Green, Franklin and Bear Creek

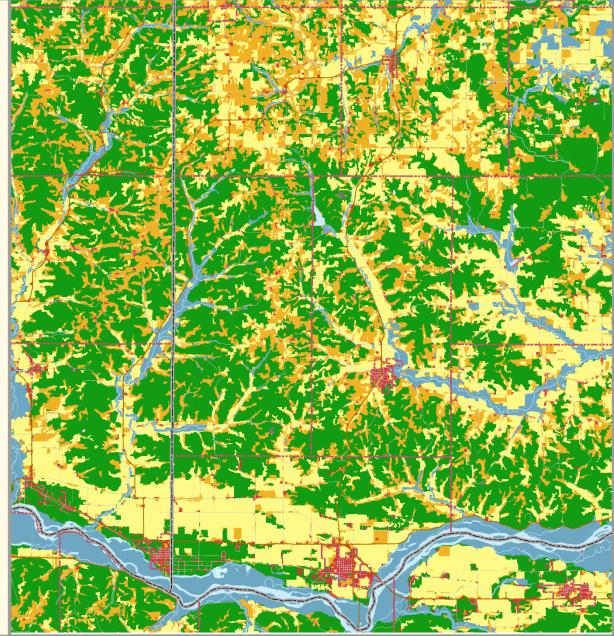
Sauk County, February 2020











What can I do to reduce my nitrate levels?

Solution:

Eliminate contamination source or reduce nitrogen inputs

Short term:

- Change well depth or relocate well
- Carry or buy water
- Water treatment devices
 - Reverse osmosis
 - Distillation
 - Anion exchange

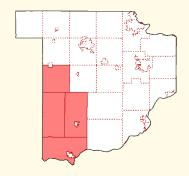
Tests for Aesthetic Problems

Chloride

- Greater than 250 mg/l
 - No direct effects on health
 - Salty taste
 - Exceeds recommended level
- Greater than 10 mg/l may indicate human impact
- Less than 10 mg/l considered "natural" in much of WI
- Sources: Fertilizers, Septic
 Systems and Road Salt

250 mg/l Less than 10 mg/l

Towns of Washington, Spring Green, Franklin and Bear Creek Sauk County, February 2020



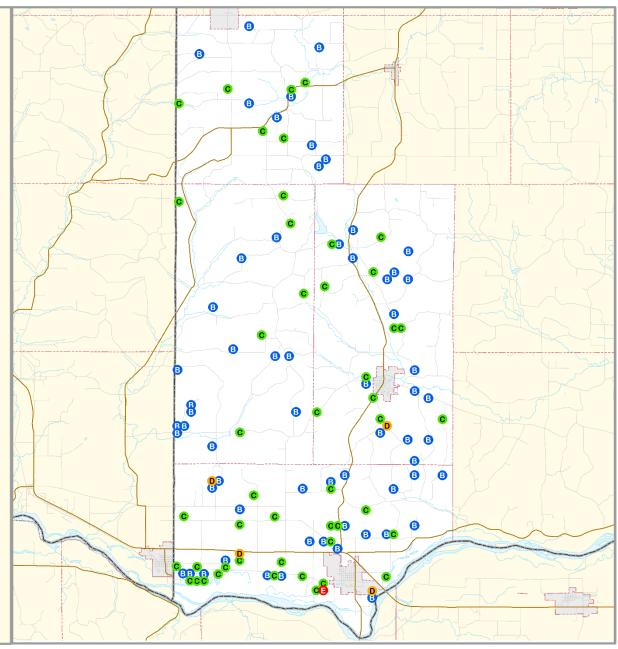
CHLORIDE (ppm)

A None Detected	1	<1 %
B 10	85	56 %
C 11 - 50	59	39 %
D 51 - 100	4	3 %
(3) 101 - 200	2	1%
3 201	1	<1 %

Mapped value is the average for the 1/4 1/4 section Treated samples not mapped







Test Important to Health

Arsenic

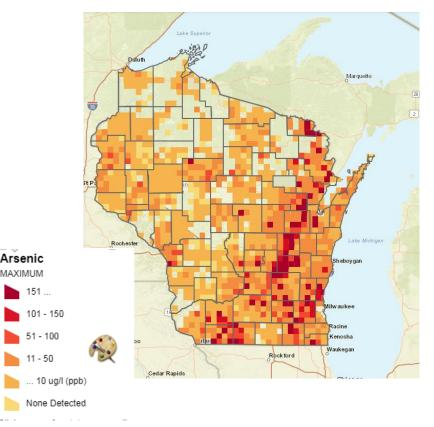
Sources: Naturally occurring in

mineral deposits


Standard: 0.010 mg/L (10 ppb)

Health Effects:

- Increased risk of skin cancers as well as lung, liver, bladder, kidney, and colon cancers.
- Circulatory disorders
- Stomach pain, nausea, diarrhea
- Unusual skin pigmentation



Towns of Washington, Spring Green, Franklin and Bear Creek Sauk County, February 2020



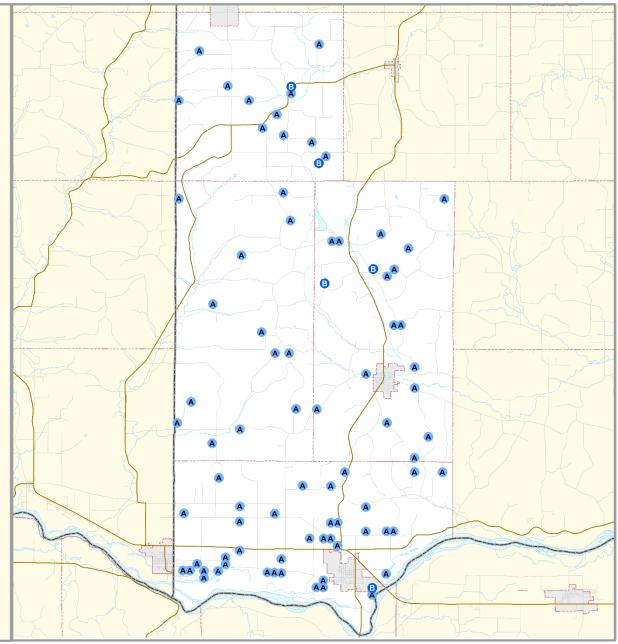
ARSENIC (mg/l)

A	None Detected	94	95 %
B	0.010	5	5 %
C	0.011 - 0.050	0	0 %
D	0.051 - 0.100	0	0 %
(3	0.101 - 0.150	0	0 %
•	0.151	0	0 %

Mapped value is the average for the 1/4 1/4 section Treated samples not mapped







Tests for Aesthetic Problems

Iron

- Natural (rocks and soils)
- May benefit health
- Red and yellow stains on clothing, fixtures
- If iron present, increases potential for iron bacteria
 - · Slime, odor, oily film




Greater than 0.3 mg/L

Aesthetic problems likely

Less than 0.3 mg/L

Towns of Washington, Spring Green, Franklin and Bear Creek Sauk County, February 2020



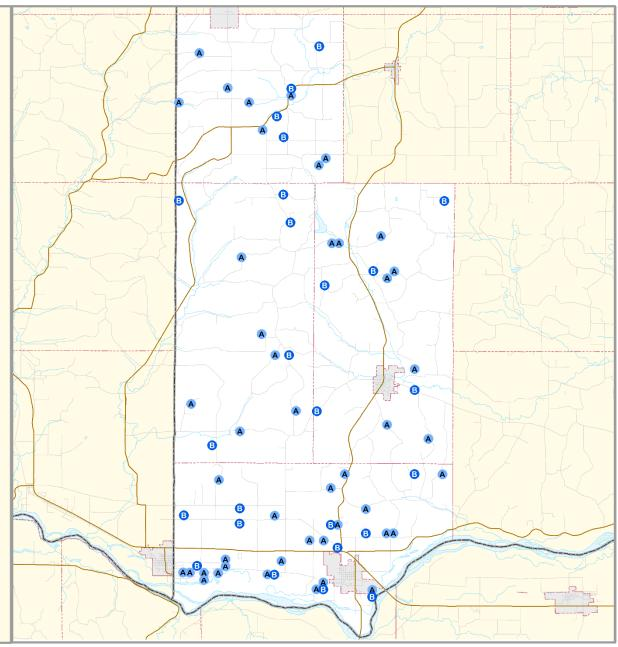
IRON (mg/l)

A None Detected	68	69 %
B 0.300	29	29 %
C 0.301 - 1.000	2	2 %
D 1.001 - 2.000	0	0 %
(3) (3) (4) (4) (4) (5) (4) (5) (4) (5) (4) (5) (6) (6) (7)	0	0 %
6 5.001	0	0 %

Mapped value is the average for the 1/4 1/4 section Treated samples not mapped







Manganese in Wisconsin's groundwater

Naturally occurring, common in northern Wisconsin or near lakes/wetlands

Aesthetic Level:

 Levels greater than 0.050 mg/L can cause black/brown precipitate and possible staining on fixtures

Health Advisory Level:

- Less than 0.300 mg/L considered suitable for drinking
- Long-term exposure may harm the nervous system

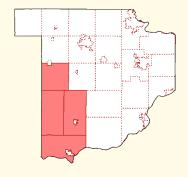


Treatment: Oxidation or Iron Filters



Towns of Washington, Spring Green, Franklin and Bear Creek

Sauk County, February 2020



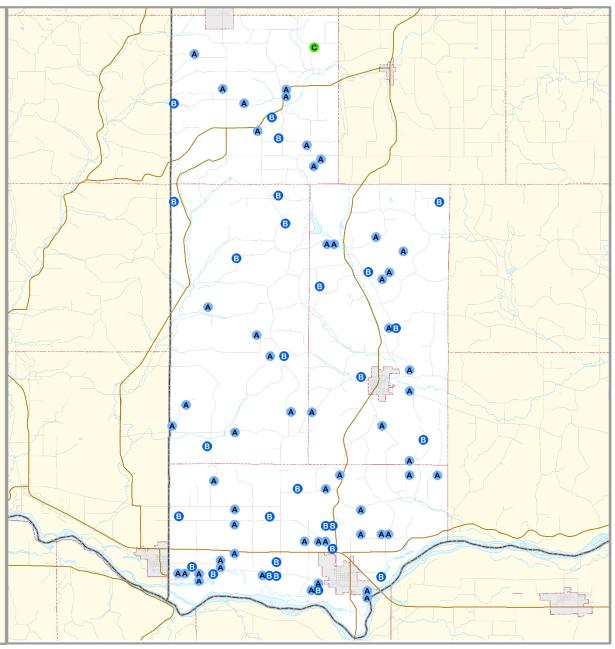
MANGANESE (mg/l)

A None Detected	67	68 %
B 0.050	30	30 %
© 0.051 - 0.300	2	2 %
D 0.301 - 0.500	0	0 %
(3) 0.501 - 1.000	0	0 %
(3) 1.001	0	0 %

Mapped value is the average for the 1/4 1/4 section Treated samples not mapped







Test Important to Health

Copper

- Sources: Copper water pipes
- Standard: Less than 1.3 mg/L is suitable for drinking



Health Effects:

- Some copper is needed for good health
- Too much may cause problems:
 - · Stomach cramps, diarrhea,
 - vomiting, nausea
 - Formula intolerance in infants

Test Important to Health

Lead

Sources: Lead solder joining copper pipes (pre-1985) or brass fixtures

Standard: 0.015 mg/L (15 ppb)

Health Effects:

- Young children, infants and unborn children are particularly vulnerable.
- Lead may damage the brain, kidneys, nervous system, red blood cells, reproductive system.



Lead and Copper

Solutions:

- Allow water to run for a minute or two before using for drinking or cooking
- Use a treatment device, but generally not necessary



Pesticides in Drinking Water

- Pesticides include: insecticides, herbicides, fungicides and other substances used to control pests.
- Health standards usually only account for parent compound.
- Parent compounds breakdown over time.
- Little research into health effects from the combination of chemicals..



Most frequently detected pesticides in Wisconsin:

- Alachlor* and its chemical breakdown products
- Metolachlor and its chemical breakdown products
- Atrazine** and its chemical breakdown products
- Metribuzin
- · Cyanazine and its chemical breakdown products.

Tests Important to Health

DACT Screen

Sources: Triazine pesticides (mainly atrazine used on corn crops)

DACT Screen: Only measures the diaminochlorotriazine (DACT) residue levels of triazine type pesticides (atrazine, simazine, propazine, cyanazine, etc)

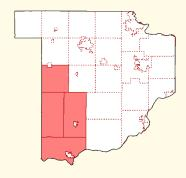
Specific to diaminochlorotriazine (DACT), does not account for parent compound or other breakdown components

Drinking water limit:

3 ppb of total atrazine (atrazine + the 3 breakdown components)



Towns of Washington, Spring Green, Franklin and Bear Creek Sauk County, February 2020



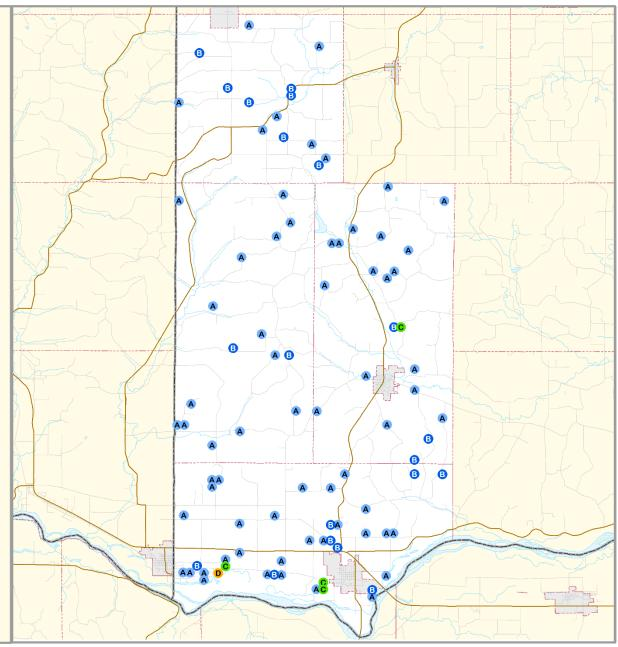
DACT (ug/l)

A None Detected	81	74%
B 0.3	23	21 %
C 0.4 - 1.0	4	4 %
D 1.1 - 2.0	1	<1 %
(3.1 - 3.0)	0	0 %
3 .1	0	0 %

Mapped value is the maximum for the 1/4 1/4 section Treated samples not mapped







Improving water quality

Long-term improvements

Eliminate sources of contamination

Short-term improvements

- Repair or replace existing well
- Connect to public water supply or develop community water system
- Purchase bottled water for drinking and cooking
- Install a water treatment device
 - Often the most convenient and cost effective solution

understanding water treatment

Advantages:

- Reduce level of contaminants and other impurities
- + Improve taste, color and odor

o Disadvantages:

- Require routine maintenance.
- Can require large amounts of energy.
- Testing is often the only way to know it is functioning properly for most health related contaminants.

o Cautions:

- Treatment methods often selective for certain contaminants
- Multiple treatment units may be necessary
- Treatment may also remove beneficial elements from water in the process.



Where do you go from here: Recommended next steps

- Test well annually for bacteria, or if water changes color or clarity.
- Consider testing annually for nitrate, particularly if your levels are approaching 10 mg/L.
- If your nitrate level was greater than 5 mg/L consider testing for pesticides
- If you haven't checked for arsenic consider testing.
- If arsenic was present, test again in 15 months to see if levels have changed significantly.

Contact Info:

Kevin Masarik 800 Reserve St. Stevens Point, WI 54481 715-346-4276 kmasarik@uwsp.edu

www.uwsp.edu/cnr/watersheds

Thanks to you and the following for helping sponsor this program:

- Sauk County Extension
- Sauk County Dept. of Land Resources and Environment
 - Town of Bear Creek
 - Town of Franklin
 - Town of Spring Green
 - Town of Washington



